

RECORD WITHIN RECORDS

Date_Type: day	month	year
----------------	-------	------

Student_Type:namegpabirth_daydaymonthyeargraduation_daydaymonthyear

bob isoftype Student_Type
bob.birth_day.month <- 6</pre>

TYPES VS. VARIABLES

TYPE Definitions

- Create templates for new kinds of variables
- Do not create a variable no storage space is allocated
- Have unlimited scope

VARIABLE Declarations

- Actually create storage space
- Have limited scope only module containing the variable can "see" it
- Must be based on an existing data type

DYNAMIC MEMORY AND POINTERS

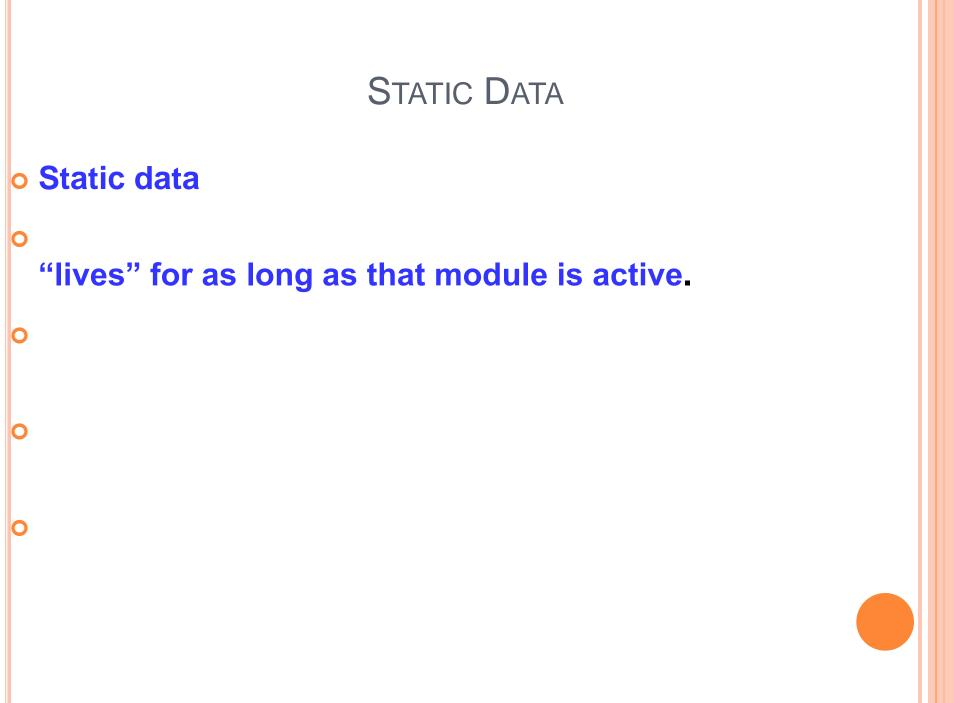
DYNAMIC VS. STATIC

Static (fixed in size)

 Sometimes we create data structures that are "fixed" and don't need to grow or shrink.

Dynamic (change in size)

 Other times, we want the ability to increase and decrease the size of our data structures to accommodate changing needs.



DYNAMIC DATA

- Dynamic data refers to data structures which can grow and shrink to fit changing data requirements.
- We can allocate (create) additional dynamic variables whenever we need them.
- We can de-allocate (kill) dynamic variables whenever we are done with them.
- A key advantage of dynamic data is that we can always have a exactly the number of variables required - no more, no less.
- For example, with pointer variables to connect them, we can use dynamic data structures to create a chain of data structures called a linked list.

LB

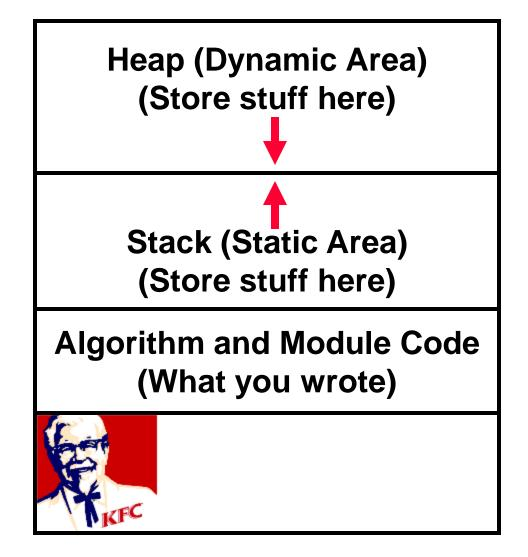
NOTE

- Dynamic data gives us more flexibility
- Memory is still limited
- But now we can use it where we need it
- And we can determine that while the program is running

Examples? Printer Queues Airliners uh, everything?



A VIEW OF MEMORY



A LIST EXAMPLE

- We must maintain a list of data
- Sometimes we want to use only a little memory:

• Sometimes we need to use more memory

- Declaring variables in the standard way won't work here because we don't know how many variables to declare
- We need a way to allocate and de-allocate data dynamically (i.e., on the fly)

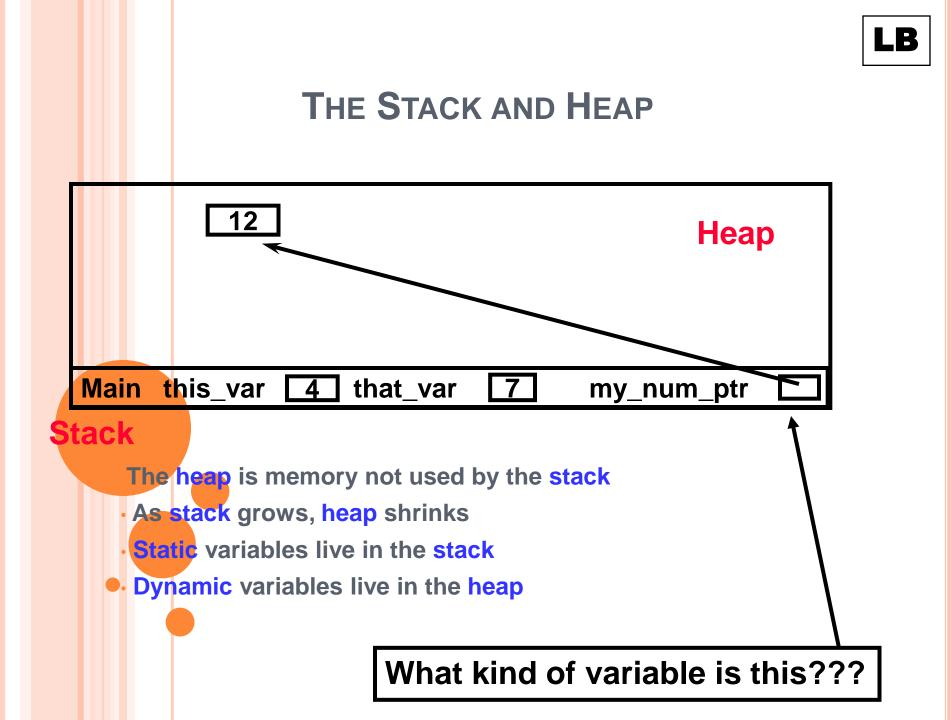
THE STACK

Recall the activation stack

- The stack can expand, but as for the data...
- Each frame contains static (fixed size) data

		/
	Proc_1 this_var that_var	
	Algo var1 var2 var3	
/		7

The number of variables needed come from the "isoftype" statements.





WHAT?

• We know (sort of) how to get a pointer variable

my_num_ptr isoftype Ptr toa Num

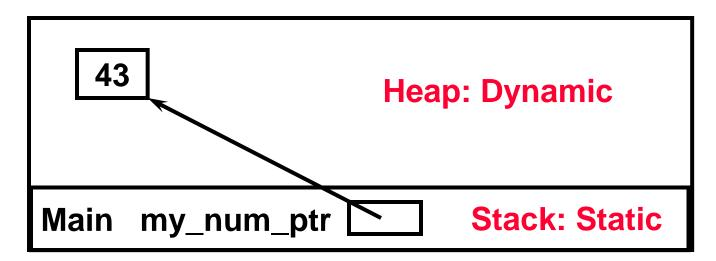
• But how do we get it to point at something?

THE BUILT-IN FUNCTION NEW()

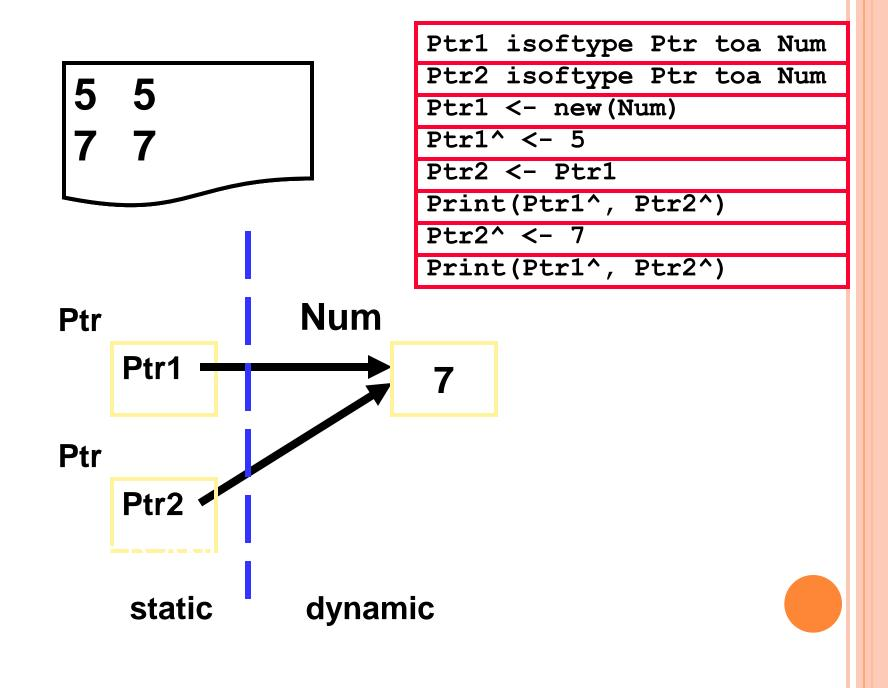
- Takes a type as a parameter
- Allocates memory in the heap for the type
- o Returns a pointer to that memory

my_num_ptr <- new(Num)
dynamic_string <- new(String)
list head <- new(Node)</pre>

ACCESSING DYNAMIC DATA VIA POINTERS



- When we "follow a pointer", we say that we dereference that pointer
- The carat (^) means "dereference the pointer"
- o my_num_ptr^ means "follow my_num_ptr to wherever it points"
- o My_num_ptr^ <- 43 is valid</pre>



A record to hold two items of data - a name and a SSN:

Student definesa record name isoftype String SSN isoftype num endrecord

And a pointer to a Student record:

current isoftype ptr toa Student
current <- new(Student)</pre>